

# 103 W. weaver Street #10, Carrboro, NC 27510, USA www.skimoil.com / contact@skimoil.com (314) 579-9755

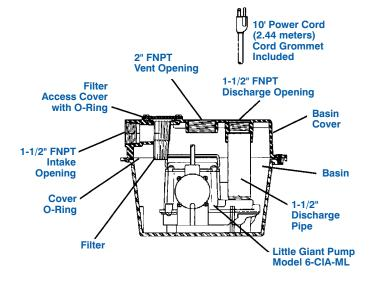
## S/WRSC-6/X Pump Out System



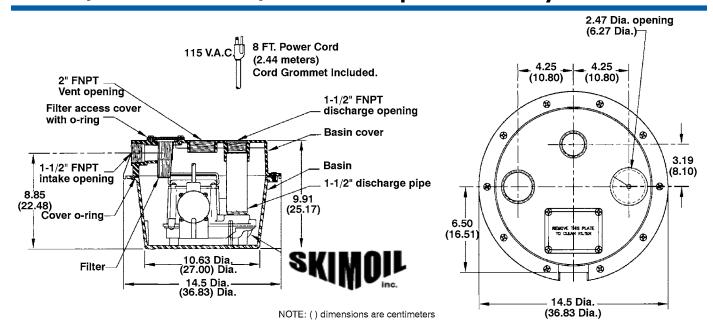
The compact S/WRSC-6/X removes water from laundry trays, lavatory sinks, wet bar sinks, dehumidifiers, air conditioners (condensate), water softeners, etc. Installs above floor, no need to dig a sump. Unit is pre-assembled and ready-to-install.

#### **Features**

- Pump made of cast iron housing with protective epoxy coating for corrosion resistance
- Screened intake
- 1/3 HP motor with thermal overload protection
- Automatic diaphragm pressure switch enclosed in nylon housing with "on" level at 4"–7" and "off" level at 1"–3"
- Compact design for limited space applications
- Basin made of polypropylene, light weight, and corrosion resistant
- Basin designed with O-rings to provided a watertight seal
- Basin cover comes with a removable filter screen for easy cleaning
- Cover comes with 1-1/2" FNPT discharge, a 1-1/2" FNPT intake opening, 2" FNPT vent opening and a rubber cord grommet to fit cord exit hole
- IAPMO listed basin
- Pre-assembled ready to be installed



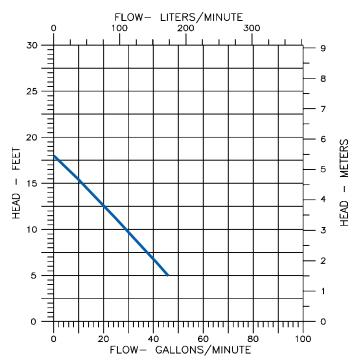
### S/WRSC-6/X Pump Out System



### **Specifications**

Model	Item						Running	Flow	(GPM @	Head)	Shutoff	Weight	Dimensions
No.	No.	Discharge	Listing	HP	Volts	Hz.	Amps/Watts	5'	10'	15'	Head (ft.)	(lbs.)	(H x L x W) (in.)
S/WRSC-6/X	506065	1-1/2"	UL/CSA/ IAPMO	1/3	115	60	9/720	45	29	12	18'	25	14.50 x 9.91
S/WRSC-6/X	506066	1-1/2"	UL/CSA/ IAPMO	1/3	230	50/60	5/720	45	29	12	18'	25	14.50 x 9.91

UL/CSA listing for pump only



### **Pump Construction**

Motor Housing	Epoxy-coated Cast Iron				
Impeller Material	Nylon				
Impeller Type	Non-Clog				
Volute	Polypropylene				
Power Cord	SJTW-A				
Mechanical Shaft Seal	Carbon & Ceramic Faces with Nitrile Bellows				
Fasteners	Stainless Steel				
Shaft	CRS				
Bearings	Upper and Lower Sintered Sleeve Bearings				

### **Basin Construction**

Basin/Cover	Polypropylene
Basin Fluid Capacity (approx.)	3.5 Gallons
Discharge Size	1-1/2" FNPT
Intake Size	1-1/2" FNPT
Vent Size	2" FNPT



